

DF 480 761F

fully integrated with flexible hinge Appliance height 32 3/16"

DF 481 761F

fully integrated with flexible hinge Appliance height 34 1/8"

Included in the price

- baking tray spray head
- holder for Gastronorm inserts
- holder for long-stemmed wine glasses

Installation accessories

DA 020 010

Stainless steel side trims for DF 480

DA 020 110

Stainless steel side trims for DF 481

GZ 010 011

Aqua stop extension (7.2' long) for all dishwashers.

Optional accessories

DA 042 030

Sterling silver cutlery cassette

DA 043 000

Additional holder for long-stemmed glasses.

Offers safe positioning for up to four long-stemmed wine glasses during the wash cycle and ensures an optimal cleaning result.

400 series dishwasher DF 480/DF 481

- 8 programs with Aqua sensor and 4 cycle options, such as Power, Intensive, Half Load and Extra Dry.
- Flexible rack system with smooth running rails on all levels and a soft-closing system of the upper and lower racks
- TFT display for intuitive operation of all functions
- Back-light illumination for a perfectly bright interior
- Push-to-open function for a seamless integration into handleless furniture fronts
- Very quiet: 41 dB
- Visual and acoustic end of program indicator
- Aqua stop
- ENERGY STAR® certified

Operation

TFT display indicating remaining or end time, refill for salt and rinsing agent, inflow of water.

Touch key operation.

Information key with use indications. Sanitized indicator in the control panel.

Delayed start timer up to 24 hours. Visual and acoustic end of program indicator.

Technical Features

Bright interior lighting.

Glass protection.

Agua sensor.

Load sensor.

Automatic detergent function.

Regeneration electronics.

Flow-through water heater.

Triple filter system, self-cleaning. Soft lock.

Aqua stop.

Programs

8 programs:

Auto 113°F – 122°F.

Auto 130°F – 150°F. Auto 150°F – 160°F.

Standard Eco 122°F - 131°F.

Wash and Dry. Quick wash 113°F (29 min).

Glasscare 122°F.

Pre-rinse.

4 cycle options: Intensive. Power Boost. Half Load. Extra Dry.

Features

Flexible rack system with smooth running rails on all levels and a soft-closing system of the upper and lower racks. 3rd rack for cutlery.

Upper rack:

Over extension.

Rackmatic with 3 levels, adjustable in

height up to 2".

6 folding tines.

4 folding racks.

2 glass support bars.

Lower rack:

8 folding tines.

2 folding racks.

Dividable glass support.

Cutlery basket.

Holder for long-stemmed glasses.

Maximum dish sizes for DF 480F (upper/lower rack) 8"/10", 7"/11" or 6"/12" respectively.

Maximum dish sizes for DF 481F (upper/lower rack) 9"/11", 8"/12" or 7"/13" respectively

13 place setting capacity. Maximum glass loading capacity: 23 wine glasses.

Consumption data

Total annual energy consumption

Water usage: 2.9 gallons. Noise level: 41 dBA.

Planning notes

Height-adjustable feet. Rear toe-kick protrusion 3 15/16" (see drawing). To display the remaining time projection, a minimum toe-kick protrusion is required (1 %16" + thickness of the cabinet front).

Rear feet adjustable at front. Door weight up to 18 lbs. for DF 480F and 22 lbs. for DF 481F. Door panel dimension dependent on

toe-kick height of kitchen cabinets. Installation and usage also with cabinet handle possible. The push-to-open function remains active. Ventilation openings required when installed as a tall unit.

Water connection with 3/4" screw gland.

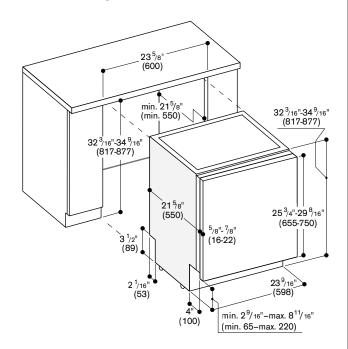
Rating

Total rating: 1.3 kW. Total Amps: 12 A. 120 V / 60 Hz

Connecting cable 47 1/4" with plug.

Euro Tub dishwasher DF 480F with flexible hinge

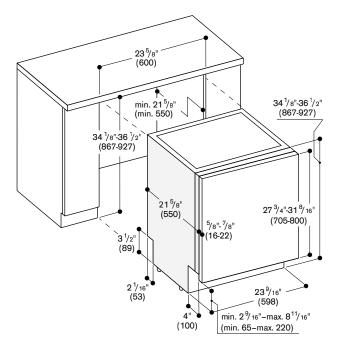
- 3 %16" 6 5/16" for a height of 32 3/16" 5 7/8" 8 11/16" for a height of 34 1/6"



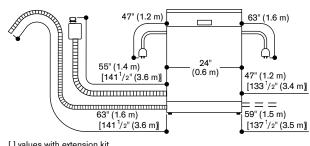
Tall Tub dishwasher DF 481F with flexible hinge

Toe kick height

- 3 $^9\!/_{16}"$ 6 $^5\!/_{16}"$ for a height of 34 $^1\!/_{\!8}"$
- 5 % " 8 $^11\!/_{16}$ " for a height of 36 $1\!/_{\!2}$ "



Connection dimensions for 24" wide dishwasher



[] values with extension kit